

#### **BOARD OF DIRECTORS**

#### **METROPOLITAN ATLANTA RAPID TRANSIT AUTHORITY**

#### **BOARD WORK SESSION**

#### THURSDAY, FEBRUARY 8, 2024

#### ATLANTA, GEORGIA

#### **MEETING SUMMARY**

#### 1. CALL TO ORDER AND ROLL CALL

Chair Kathryn Powers called the meeting to order at 12:00 P.M.

**Board Members** Al Pond

Present: Stacy Blakley

James Durrett
William Floyd
Roderick Frierson
Freda Hardage
Kathryn Powers
Rita Scott
Thomas Worthy

Jennifer Ide Sagirah Jones

**Board Members Absent:**Russell McMurry
Valencia Williams

Valencia Williamson Jacob Tzegaegbe

Jacob Tzegaego Jannine Miller

Staff Members Present: Collie Greenwood

Ralph McKinney Kevin Hurley Rhonda Allen Peter Andrews George Wright Michael Kreher Carrie Rocha Also in Attendance: Justice Leah Ward Sears

Jonathan Hunt
Paula Nash
Tyrene Huff
Kenya Hammond
Phyllis Bryant

#### 2. CHAIR'S REPORT

#### Approval of the January 11, 2024 Work Session minutes.

Approval of the January 11, 2024, Work Session minutes. On a motion by Board Member Durrett, seconded by Board Member Ide, the motion passed by a vote of 8 to 0 with 8 members present.

#### 3. GM/CEO REPORT

White House Roundtable on Clean Bus Manufacturing

2026 World Cup Atlanta Games Schedule

MPD Briefing

**FY24 Financial Highlights December 2023** 

#### 4. EXECUTIVE SESSION

**Real Estate** 

**Litigation** 

<u>Personnel</u>

- 5. OTHER MATTERS
- 6. ADJOURNMENT





# Part 1 Crimes 2023

- Reduced total Part 1 Crimes by 6%
- Reduced violent crime by 15%

- Largest increase in Auto Theft (50 v 16)
  - Hyundai and Kia 95% of thefts
  - 5 Parking decks/lots 70% of thefts



# FTA Definition of Transit Worker Assault (March 2023)

A circumstance in which an individual knowingly, without lawful authority or permission, and with intent to endanger the safety of any individual, or with a reckless disregard for the safety of human life, interferes with, disables, or incapacitates a transit worker while the transit worker is performing the duties of the transit worker.



# **NTD Reporting Requirements**

Non-Major: Assault with no injury

Major:

Assault with significant injury resulting in hospitalization



# **Transit Worker Assaults**



#### MARTA POLICE DEPARTMENT EMPLOYEES VICTIMS OF A CRIME Dec 2023



CHIEF M. SCOTT KREHER
OPERATIONS D/C: W. DAVENPORT ADMINISTRATION D/C: P. McKINZIE

<u></u>	<del></del> _						
mployee Name (Dept.)	Date of Incident	Case Number	<b>Date Report Provided</b>	Charge(s)	Jurisdiction	Crime Type	Department
Ofc. Mullooly	12/1/2023	2023110250	12/1/2023	Obstruction	Dekalb	Non-Major	Police
Ofc. Alexander	12/1/2023	2023110510	12/1/2023	Obstruction	Fulton	Non-Major	Police
Sgt. Williams	12/1/2023	2023110510	12/1/2023	Obstruction	Fulton	Non-Major	Police
Ofc. White	12/3/2023	2023111014	12/3/2023	Disorderly Conduct	Fulton	Non-Major	Police
Ofc. Harper	12/4/2023	2023111483	12/4/2023	Aggrevated Assault	Fulton	Major	Police
Ofc. Lewis	12/4/2023	2023111483	12/4/2023	Obstruction	Fulton	Non-Major	Police
Ofc. Dailey	12/4/2023	2023111483	12/4/2023	Obstruction	Fulton	Non-Major	Police
Ofc. Smith	12/4/2023	2023111483	12/4/2023	Obstruction	Fulton	Non-Major	Police
Ofc. Rambert	12/4/2023	2023111483	12/4/2023	Obstruction	Fulton	Non-Major	Police
Lt. Ferna	12/5/2023	2023111670	12/5/2023	Obstruction	Fulton	Non-Major	Police
Sgt. Johnson	12/5/2023	2023111920	12/6/2023	Disorderly Conduct	Atlanta	Non-Major	Police
Ofc. Paul	12/8/2023	2023113058	12/9/2023	Obstruction	Dekalb	Non-Major	Police
Ofc. Perdue	12/9/2023	2023113330	12/9/2023	Obstruction	Clayton	Non-Major	Police
Lay, Michael	12/10/2023	2023113529	12/10/2023	Disorderly Conduct	College Park	Non-Major	Other Employe
Cpl. Lee	12/11/2023	2023113714	12/11/2023	Obstruction	Clayton	Non-Major	Police
Ofc. Howard	12/15/2023	2023114961	12/15/2023	Disorderly Conduct	Atlanta	Non-Major	Police
Sgt. Williams	12/15/2023	2023115135	12/15/2023	Disorderly Conduct	Atlanta	Non-Major	Police
Ofc. Bodson	12/17/2023	2023115756	12/17/2023	Simple Battery	Fulton	Non-Major	Police
Ofc. Richards	12/18/2023	2023116063	12/18/2023	Obstruction	Clayton	Non-Major	Police
Ofc. Smith	12/18/2023	2023116063	12/18/2023	Obstruction	Clayton	Non-Major	Police
Jackson, Milton	12/18/2023	2023116130	12/19/2023	Aggrevated Assault	Atlanta	Non-Major	Bus Operator
Holley, Anthony	12/19/2023	2023116144	12/19/2023	Disorderly Conduct	Clayton	Non-Major	Bus Operator
Ofc. Mullooly	12/20/2023	2023116731	12/20/2023	Obstruction	Dekalb	Non-Major	Police
Ofc. M. Joseph	12/21/2023	2023116787	12/21/2023	Obstruction	Clayton	Non-Major	Police
Brown, Shantria	12/22/2023	2023117263	12/22/2023	Simple Assault	Dekalb	Non-Major	Bus Operator
Ofc. Peterman	12/23/2023	2023117303	12/23/2023	Obstruction	Dekalb	Non-Major	Police
Mohamed, Janssen	12/26/2023	2023118064	12/26/2023	Simple Assault	Fulton	Non-Major	Bus Operator
Mohamed, Janssen	12/26/2023	2023118165	12/26/2023	Simple Assault	Fulton	Non-Major	Bus Operator
Cpl. Phan	12/28/2023	2023118645	12/28/2023	Obstruction	Dekalb	Non-Major	Police
Williams, Robert	12/29/2023	2023118999	12/29/2023	Indecent Exposure	Clayton	Non-Major	Other Employe
Bryant, Sherry	12/30/2023	2023119326	12/30/2023	Simple Assault	Dekalb	Non-Major	Other Employe
, , , , , , , , , , , , , , , , , , , ,	, ,		, = =, = =				
							+
٦	Total number of case	25					
Total number of Individuals i		31					
	Total arrests	19					
Operators Operators	<u>Police</u>	Other Employees					
5	23	3					



# **Criminal Investigations Unit Clearance Rate**

**MPD** 

National Rate (2022)\*

Homicide	100%	52%
Robbery	72%	23%
Agg. Assault	78%	41%
Auto Thefts	66%	9%

https://www.statista.com/statistics/194213/crime-clearance-rate-by-type-in-the-us/



# Ride with Respect 2023

Total RWR suspensions 2022: 5,354/avg 446 per month

2023: 11,179/avg 931 per month

Total 365-day suspensions 2022: 208/avg 19 month

2023: 380/avg 32 month

Total permanent bans 2022: 76; avg 6 per month

2023: 141; avg 12 per month



# **OT Train Patrol 2023**

- Sleepers awaked
- Sleepers ejected
- Loiterers ejected
- Suspensions
- Arrests
- Hope referrals

28,440/2370 month

13,756/1,146 month

13,197/1,100 month

7424/619 month

1621/135 month

1854/155 month


152 accepted services



# MPD Plain Clothes Detail 2023

- 656 Ride W Respect Suspensions
- 381 Fare Evasion citations
- 410 Copy of Charges
- 154 Custodial Arrests
- 57 Wanted Persons located
- 12 firearms seized



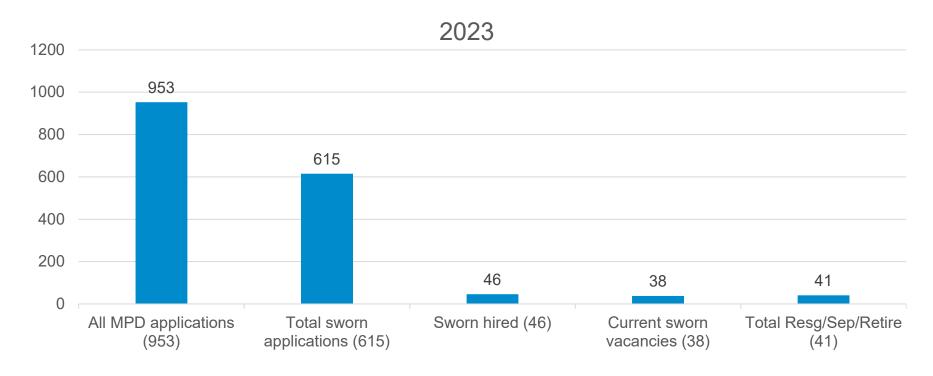


# Central Precinct MPD/APD Joint Crime Suppression Detail 2023

- 189 arrests
- 34 copy of charges
- 155 physical arrests
- 22 wanted persons located
- 15 firearms seized
- 956 contacts made



# **MPD Hiring 2023 totals**



<sup>\*</sup> Plus 5 on police officer hiring!



# 2023 Significant Accomplishments

- 6% reduction in Part 1 Crimes
- GDOT Triannual Security Audit resulted in only 8 CAPS compared to over 200 in 2020
- Received APTA Gold Star award for MPD/APD Lindbergh Bicycle Patrol
- National Commission on Accreditation for Law Enforcement Agencies (CALEA)
   4-year Site-based Assessment completed/awarded
- State Certification audit awarded for 2020-2023
- Implemented new Drone program for MPD/MARTA
- Replacement of CAD/RMS project underway (1st qtr. 2025)
- Purchased new IA software to streamline internal processes
- 20 Portable Trailer Cameras deployed for added security
- Implemented interim trip alert system for fence line at Armour Yard.



# 2024 Crime Initiatives

- Added enforcement around Central Precinct due to recent violence (Joint Detail/EJ with APD/UC Unit)
- North and South lines have an officer assigned to every train three 5 hours shifts per day working OT
- Top five auto theft locations will have full police coverage
- Utilization of portable cameras to assist with auto theft locations
- Added enforcement around the Airport Station due to unsheltered population and increase in traffic due to parking closures



# Challenges

- Unsheltered population still have no resources from the City of Atlanta or Fulton county for sustainable placement/resources
- Airport and MARTA still at an impasse on dealing with unsheltered after closing of Airport and End of Service at MARTA; recent mtgs with APD
- No resources for mentally ill. Grady is the only temporary resource. The last two homicides and one OIS the suspects had severe mental health challenges; Tracking/HOPE requirement
- Sworn staffing levels severely reduced since 2019 (COVID/Profession since 2020 incidents)



Thank You







# marta **\\**

Financial
Highlights
Second Quarter
Ended
DECEMBER 31, 2023



# FY24 Operating Budget Highlights Second Quarter Ended December 31, 2023



# Second Quarter Operations Performance December 31, 2023 (\$ in Millions)

	Actual	Budget	Va	riance
	\$	\$	\$	%
Prior Year Carry Forward	18.2	18.2	0.0	0.0%
Net Revenues	288.4	288.4	0.0	0.0%
Net Expenses	314.9	304.6	(10.3)	-3.4%
Net Surplus/(Deficit)	(8.3)	2.0	(10.3)	

#### **COMMENTS**

- YTD Net Revenues are on target for the month of December
- YTD Net Expenses are unfavorable to budget by (\$10.3M) for the month of December
- YTD Net Deficit for December is (\$8.3M) compared to a \$2.0M budget Surplus



# Second Quarter Operating Revenues and Expenses December 31, 2023 (\$ in Millions)

	Actual	Budget	Var	riance
	\$	\$	\$	%
SOURCES				
Prior Year Carry Forward	18.2	18.2	0.0	0.0%
REVENUES				
Sales Tax	179.0	171.9	7.2	4.2%
Title Ad Valorem Tax	16.7	17.2	(0.5)	-2.9%
Federal Assistance	40.8	40.8	0.0	0.0%
Passenger Revenue	35.5	41.3	(5.8)	-14.0%
Lease Income	4.5	4.7	(0.2)	-4.3%
Station Parking	1.1	0.9	0.1	11.1%
Other Revenues	10.8	11.6	(8.0)	-6.9%
Net Operating Sources	306.6	306.6	0.0	0.0%
EXPENSES				
Salaries and Wages	142.9	149.0	6.1	4.1%
Overtime	20.5	19.5	(1.0)	-5.1%
Total Benefits	70.4	76.7	6.3	8.2%
Contractual Services	50.1	46.7	(3.4)	-7.3%
Total Materials and Supplies	29.6	28.0	(1.6)	-5.7%
Other Non-Labor	24.4	24.3	(0.1)	-0.4%
Gross Operating Expenses	337.9	344.2	6.3	1.8%
Less: Capital Charges	23.0	39.6	(16.6)	-41.9%
Net Operating Expenses	314.9	304.6	(10.3)	-3.4%

#### **REVENUE COMMENTS – YTD revenues are on target**

- Sales Tax performance is \$7.2M above budget due to the active local economy and the associated impact of inflation
- Passenger Revenue is below budget by (\$5.8M). Lower bus ridership, increased fare evasion and under-reported fare revenues from an accounting discrepancy are the key drivers
- Other Revenues are below budget by (\$0.8M) due to Alternative Fuel Tax Rebate

#### EXPENSE COMMENTS - YTD expenses are (\$10.3M) above budget

- Salaries and Wages are below budget by \$6.1M primarily due to year-to-date vacant positions
- Overtime is above budget by (\$1.0M) driven by vacancies and absenteeism
- Total Benefits are \$6.3M below budget due to lower than forecasted Healthcare claims and vacant positions
- Contractual Services are (\$3.4M) above budget largely due to System Operation Services and Operating Equipment Services
- Total Materials and Supplies are (\$1.6M) above budget largely due to Rebuilds and Repairables and Auxiliary Replacement Parts
- Capital Charges are \$16.6M unfavorable to budget and is due to lower than forecasted direct labor charges for capital projects



# **Current Month Operations Performance December 31, 2023** (\$ in Millions)

	Actual	Budget	Vai	riance
	\$	\$	\$	%
Prior Year Carry Forward	1.4	1.4	0.0	0.0%
Net Revenues	46.9	47.3	(0.4)	-0.8%
Net Expenses	56.6	48.7	(7.9)	-16.2%
Net (Deficit)	(8.3)	0.0	(8.3)	

#### COMMENTS

- Revenues are unfavorable to budget by (\$0.4M) for the month of December
- Expenses are unfavorable to budget by (\$7.9M) for the month of December
- Net Deficit for December is (\$8.3M) compared to budget



# Current Month Operating Revenues and Expenses December 31, 2023 (\$ in Millions)

	Actual	Budget	Variance	
	\$	\$	\$	%
SOURCES				
Prior Year Carry Forward	1.4	1.4	0.0	0.0%
REVENUES				
Sales Tax	29.0	29.0	0.0	0.0%
Title Ad Valorem Tax	2.8	2.9	(0.1)	-3.4%
Federal Assistance	6.8	6.8	0.0	0.0%
Passenger Revenue	5.1	6.5	(1.4)	-21.5%
Lease Income	0.7	0.8	(0.1)	-12.5%
Station Parking	0.2	0.1	0.1	100.0%
Other Revenues	2.3	1.2	1.1	91.7%
Net Operating Revenues	48.3	48.7	(0.4)	-0.8%
EXPENSES				
Salaries and Wages	25.6	23.1	(2.5)	-10.8%
Overtime	3.5	3.3	(0.2)	-6.1%
Total Benefits	12.6	11.8	(8.0)	-6.8%
Contractual Services	10.0	9.4	(0.6)	-6.4%
Total Materials and Supplies	5.1	4.5	(0.6)	-13.3%
Other Non-Labor	3.6	2.8	(8.0)	-28.6%
Gross Operating Expenses	60.4	54.9	(5.5)	-10.0%
Less: Capital Charges	3.8	6.2	(2.4)	-38.7%
Net Operating Expenses	56.6	48.7	(7.9)	-16.2%

# **REVENUE COMMENTS – Monthly revenues are (\$0.4M) below** budget

- Passenger Revenue is below budget by (\$1.4M) due to a combination of an accounting discrepancy and lower fare per boarding on bus
- Other Revenues are above budget by \$1.1M due to higher than forecasted investment income.

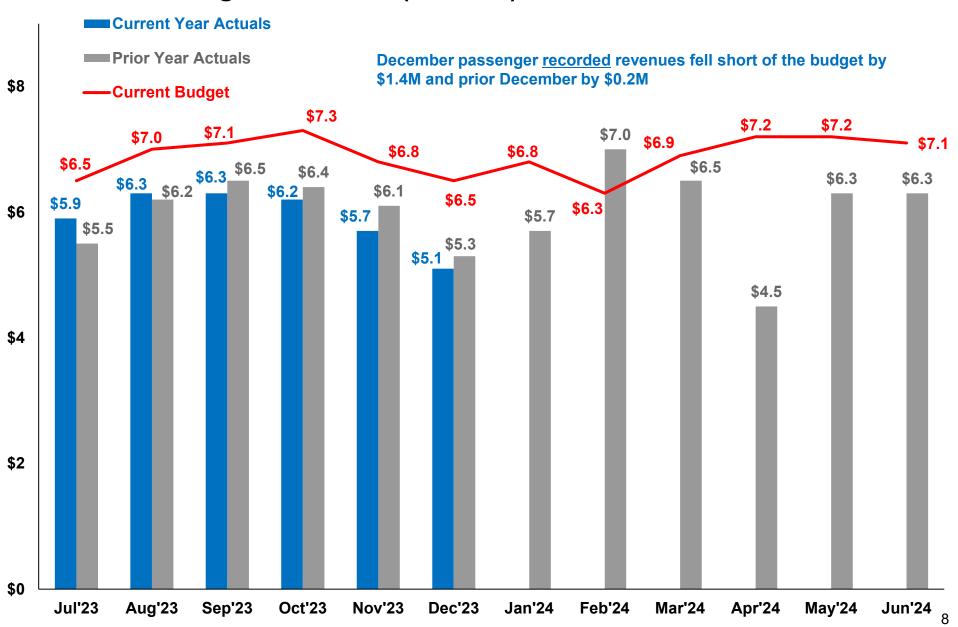
#### EXPENSE COMMENTS – Monthly expenses are (\$7.9M) above budget

- Salaries and Wages are above budget by (\$2.5M) primarily due to retro pay associated with the new Union contract
- Total Benefits are above budget by (\$0.8M) largely due to a high number of Healthcare claims in December
- Contractual Services are (\$0.6M) above budget largely due to increased Operating Equipment contracts, and Buildings & Grounds expenses offset by favorable professional services and external support contracts
- Total Materials and Supplies are (\$0.6M) above budget largely due to Rebuilds and Repairable expenses and the timing of Track & Structures expenses.
- Other Non-Labor Expenses are (\$0.8M) above budget largely due increases in third party liability reserves
- Capital Charges are (\$2.4M) unfavorable to budget due to lower than forecasted direct labor charges for capital projects

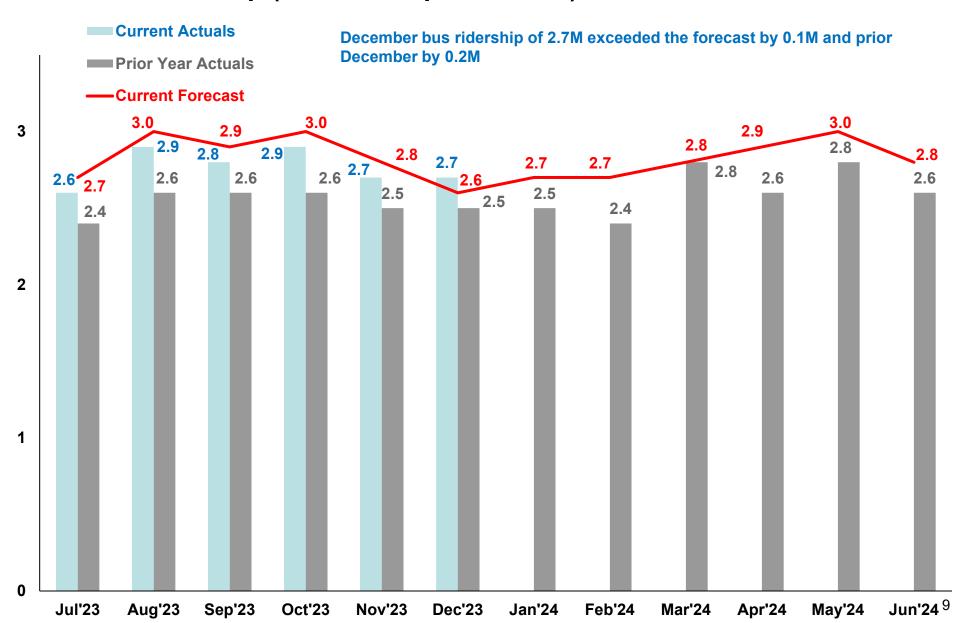


FY24
December
Ridership
Key Performance Indicators

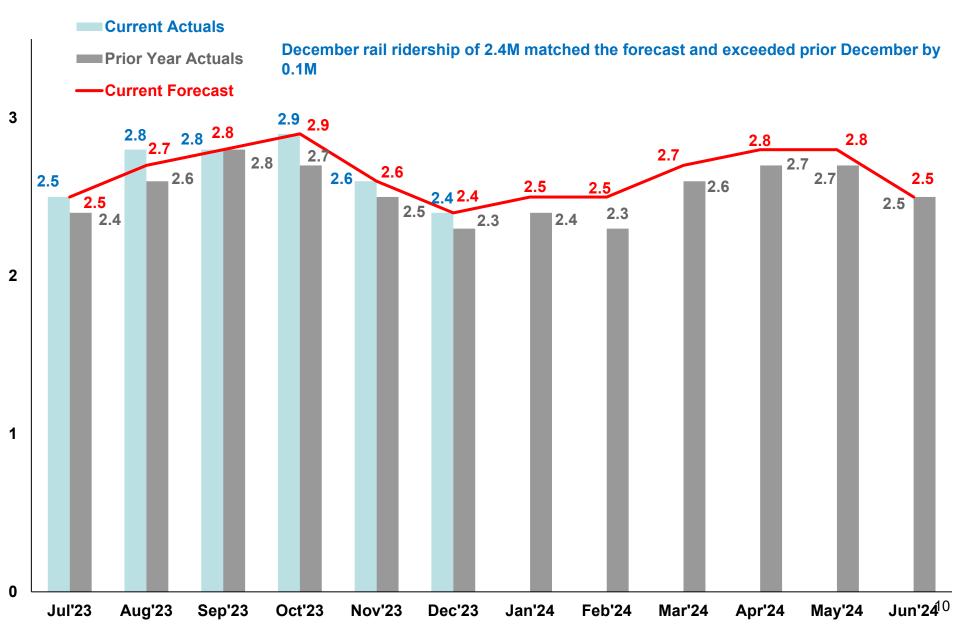
## Passenger Revenues (millions)



# **Bus Ridership (unlinked trips, millions)**



# Rail Ridership (unlinked trips, millions)









# FY24 Capital Highlights Quarter Ended December 31, 2023

# Capital Sources and Uses by Category - State of Good Repair (SGR) Year-To-Date thru December 2023

	YTD ACTUAL	YTD BUDGET		
	\$	\$	\$	%
SOURCES OF FUNDS				
Beginning Balance	67.7	5.4	62.3	1153.7%
Sales Tax	134.1	128.9	5.3	4.1%
Federal Funds	16.8	42.0	-25.2	-60.0%
Other Revenue	2.1	0.5	1.6	320.0%
Total Sources of Funds	220.7	176.8	44.0	24.9%
USES				
Facilities & Stations	33.0	71.2	38.1	53.6%
Maintenance of Way	6.7	15.3	8.6	56.0%
Non-Asset	24.9	46.2	21.3	46.2%
Systems	24.1	61.8	37.6	60.9%
Vehicles	30.2	33.7	3.5	10.4%
Subtotal CIP:	119.0	228.2	109.2	47.8%
Debt Service	70.9	75.8	4.8	6.4%
Total Uses	189.9	303.9	114.0	37.5%

# Top 10 Projects by Expenditures - State of Good Repair (SGR) Year-To-Date thru December 2023

					Annual	
				Actuals	Budget	% Annual
Rank	Project	Project Name	Category	\$M	\$M	Budget
1	32177	Rail Station Rehabilitation	Facilities	16.4	51.9	31.6%
2	32130	CQ400 New Rail Car Procurement	Vehicles	13.7	30.3	45.2%
3	32246	CPMO (SGR)	Non-Asset	7.7	24.0	32.0%
4	31701	Track Renovation Phase IV	MOW	6.5	21.5	30.0%
5	32303	I-285 Top End BRT	Non-Asset	5.9	9.9	59.8%
6	31748	Bus Procurement	Vehicles	5.4	5.3	102.8%
7	32276	Parking Lot Repair	Facilities	4.9	20.7	23.8%
8	32242	Clayton Bus Maintence Facility	Non-Asset	4.9	8.5	57.6%
9	32299	MARTA Site Relocation	Facilities	4.7	14.5	32.2%
10	32272	Radio System Upgrade Program	Systems	4.4	11.1	39.9%
		Total - Top 10 Projects	-	\$74.5	\$197.7	37.7%

### Capital Sources and Uses by Category - More MARTA - City of Atlanta Year-To-Date thru December 2023

	YTD ACTUAL	YTD BUDGET	BUDG VARIA	
	\$	\$	\$	%
SOURCES OF FUNDS				
Sales Tax	27.7	26.6	1.1	4.1%
Other Revenue	4.9	4.9	0.0	0.0%
Total Sources of Funds	32.6	31.5	1.1	3.4%
USES				
Non-Asset	9.6	109.0	99.4	91.2%
Total Uses	9.6	109.0	99.4	91.2%

### Top Projects by Expenditures - More MARTA - City of Atlanta Year-To-Date thru December 2023

					Annual	
				Actuals	Budget	% <b>A</b> nnual
Rank	Project	Project Name	Category	\$M	\$M	Budget
1	40001.170701	MARTA Rapid Summerhill	Expansion	5.63	48.0	11.7%
2	40001.170708	Five Points Station Transformation	Expansion	3.59	62.0	5.8%
3	40001.170720/21	Cleveland Ave/Metropolitan Pwky (ART)	Expansion	0.24	30.0	0.8%
4	40002.170701	CPMO City of Atlanta Comm	Expansion	0.10	1.0	10.0%
5	40001.170704	Streetcar East Extension (LRT)	Expansion	0.08	12.0	0.6%
6	40001.170702	Campbellton/Greenbriar (BRT)	Expansion	0.05	17.8	0.3%
7	40001.170713	Clifton Corridor (HCT)	Expansion	0.05	27.0	0.2%
8	40001.170700	More MARTA Program	Expansion	0.03	1.0	2.7%
		Total - Top Projects		9.77	\$198.8	4.9%

## Capital Sources and Uses by Category - Clayton County Expansion Year-To-Date thru December 2023

	YTD ACTUAL	YTD BUDGET	BUDGET VARIANCE	
	\$	\$	\$	%
SOURCES OF FUNDS				
Sales Tax	17.2	16.5	0.7	4.1%
Other Revenue	4.3	4.3	0.0	0.0%
Total Sources of Funds	21.5	20.8	0.7	3.2%
USES				
Non-Asset	2.1	14.4	12.3	85.4%
Total Uses	2.1	14.4	12.3	85.4%

### Top Projects by Expenditures - Clayton County Expansion Year-To-Date thru December 2023

					Annual	
				Actuals	Budget	% Annual
Rank	Project	Project Name	Category	\$M	\$M	Budget
1	70002.170700	Clayton Multipurpose O&M	Expansion	1.3	1.7	76.1%
2	70003.170700	Clayton Southlake (BRT)	Expansion	0.3	18.0	1.8%
3	70003.170701	Justice Center Transit Hub	Expansion	0.2	1.0	23.0%
4	70004.170701	CPMO Clayton County Comm	Expansion	0.2	0.5	37.6%
5	70000.170700	Clayton SR54 (BRT)	Expansion	0.0	4.7	0.9%
		Total - Top Projects		\$2.1	\$25.9	8.1%



Thank You

